
CARLISLE TC6

LED . RECESSED . DIRECT

Medilumen™ Healthcare Lighting



PART #:		
PREP BY:	DATE:	
PROJECT:		QTY:
NOTES:		
APPROVAL SIGNATURE:	DATE (DD/MM/)	YYY):

PERFORMANCE SUMMARY @ 4000K, L3		P12 OPTICS		
		2 x 2	2 x 4	
Lumans	80 CRI	3970	6315	
Lumens	90 CRI	3382	5380	
Wattage		33	51	
Efficacy (LPW)	80 CRI	120	124	
	90 CRI	102	106	
L80 Estimate (h	L80 Estimate (h)		000 hrs	

¹See page 2 for complete Light Level Performance chart and 90 CRI Lumen Adjustment Factor chart.


- Efficacy up to 125 LPW
- · Recessed design reduces exposed surface area for efficient cleaning
- · Wet location rated
- · Optional antimicrobial finish
- · Optional 90 CRI to meet Color Observation Index







OTHER MEDILUMEN PRODUCTS







ORDERING LOGIC Example Part Number: TC6-2L35K-24-P04-W-L31-T-4-90 TC6 1. SERIES 3. SIZE 6. LIGHT LEVEL / DRIVER 2. COLOR TEMP 5. FINISH TC6 2L30K 3000K 22 2 x 2 ft P12 Frosted Pattern 12 Prismatic Acrylic W White L1 Select Driver below. (0.095" Thick) (Standard) Antimicrobial White Paint 24 2 x 4 ft 2L35K 3500K AM L2 P04 Smooth Opal Acrylic See a complete Light **2L40K** 4000K L3 Level Performance chart on page 2. P13 Clear Prismatic Acrylic P12 (0.125" Thick) 2L50K 5000K1 L4 P82 White Translucent² 90 CRI is available under P97 Frosted Pattern 19 Acrylic (0.156" Thick) **OPTIONS** 7. CIRCUITRY 8. MOUNTING 9. VOLTAGE 10. CONTROLS / SENSORS 11. OPTIONS 1 1 Circuit **D** Recessed Drywall **3** 347 V **90** 90 CRI, High R9 Consult factory **B** Battery Pack T Recessed T-bar 4 UNV (120 - 277 V) NSF (National Sanitation Foundation) None (leave space empty)

Select Driver:

∐ **d2** dal

■ **BD** Bi-Level Step Dimming (not available for 347V)

^{1.} Consult factory. | 2. For X5 - P82 must be used as an interior lens only and in conjunction with P13 or P12 Standard lens. For X5 option, smooth side must face down.

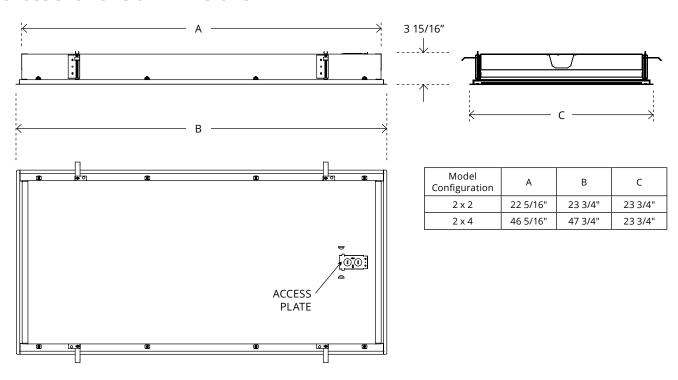
Light Level Performance at 4000K, P12 Optics

Light		80 CRI			90 CRI		
Size Light Level	Lumens	Wattage	Efficacy (lm/W)	Lumens	Wattage	Efficacy (lm/W)	
	L1	2687	22	122	2289	22	104
2 x2	L2	3599	30	120	3066	30	102
L3	3970	33	120	3382	33	102	
	L4	4596	41	112	3916	41	96
	L1	4010	32	125	3417	32	107
	L2	4863	39	125	4143	39	106
2 x 4	L3	6315	51	124	5380	51	105
	L4	7720	64	121	6577	64	103
	L5	9037	78	116	7700	78	99

Lumen Adjustment Factor

Color Temp	80 CRI	90 CRI
3000K	0.984	0.880
3500K	1.000	0.875
4000K	1.032	0.879

CROSS SECTIONS & DIMENSIONS



SPECIFICATIONS

Due to the Continuous Improvement Policy at Metalumen, we reserve the right to change our specifications without notice.

Housing: Die-formed and spot welded, steel housing assembly and 20 CRI: 80+ CRI. 90 CRI is an option. gauge steel door frame. Triple gasketed with sealed lens, gasketed door frame assembly and gasketed housing flange. Optical System: One piece perimeter door frame with inverted frosted, prismatic pattern #12, sealed acrylic lens. Other lenses available (see

options).

Lumen Maintenance: At an ambient operating temperature of 35°C, the LED lifetime expectancy is ≥ 50 000hrs at L80.

Finish: White, polyester powder painted housing.

Mounting: Holes provided for

chain-mounting support to building structure. Lay-in type luminaire for exposed grid type acoustical ceiling structure and swing style mounting brackets for drywall ceiling installation.

Electrical: Long life LEDs coupled with high efficiency drivers provide quality illumination.

Drivers: Standard low voltage

dimming (0-10V).

Approvals: Tested in accordance to IESNA LM-79. cULus listing pending. IC rated.

Environment: Suitable for wet

locations.

WARRANTY

Metalumen will warrant defective luminaires for 5 years from date of purchase. Warranty is valid if luminaire is installed and used according to specification. If defective, Metalumen will send replacement boards or drivers at no cost along with detailed replacement instructions and instructions on how to return defective components to Metalumen.



PHOTOMETRIC DATA - 4000K, 80 CRI

Optics: P12 Frosted Pattern 12

Prismatic Acrylic
IES File: TC6-2L40K-22-P12-L3 Lumens: 3970 Wattage: 33

Efficacy: 120 lm/W Efficacy: 106 lm/W

ZONAL LUMEN SUMMARY

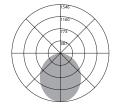
Zone	Lumens	%Fixt
0-90	2498	48.0
90-180	2607	51.1
0-180	5105	100.0

LUMINANCE DATA (CD/M2)

Vertical	Horizontal Angle			
Angle	0	45	90	
45	6785	3356	2698	
55	5602	2338	1768	
65	4291	1432	1063	
75	2799	698	472	
85	1096	154	111	

PHOTOMETRIC CURVE

100% Down



Optics: P12 Frosted Pattern 12 Prismatic Acrylic IES File: TC6-2L40K-24-P12-L3 Lumens: 6315 Wattage: 51.3

Efficacy: 123 lm/W Efficacy: 107 lm/W

ZONAL LUMEN SUMMARY

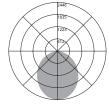
Zone	Lumens	%Fixt
0-90	2405	46.5
90-180	2763	53.5
0-180	5168	100.0

LUMINANCE DATA (CD/M2)

Vertical	Horizontal Angle			
Angle	0	45	90	
45	5863	2841	2359	
55	4751	2033	1717	
65	3676	1377	1175	
75	2359	842	744	
85	841	444	434	

PHOTOMETRIC CURVE

100% Down



Photometric performance is measured and scaled in accordance with IESNA LM-79.